




S3300-10-PWR-M

8-Port 10/100Mbps + 2 Gigabit Web Smart PoE Switch





S3300-10-PWR-M

8-Port 10/100Mbps + 2 Gigabit Web Smart PoE Switch

Products Description

S3300-10-PWR-M is a 8-Port 10/100Mbps +2-Port Gigabit TP/SFP Combo Web Smart PoE Switch developed by IP-COM. It provides 8 10/100Base-TX RJ45 ports, 2 10/100/1000Base-T RJ45 ports and 2 1000Base-X SFP combos.

Ports 1-8 support IEEE 802.3af PoE (15.4W) and IEEE 802.3at PoE+ (30W) powering. The whole PoE output is 123W. By using Cat 5 twisted pair, the device can provide data and power for APs, IP cameras, IP phones, and other PoE devices. Moreover, by using Cat 5e Ethernet and enabling extend mode, the transmission distance of data and power can be as long as 250 meters. In addition, it supports QVLAN, link aggregation, QoS, MAC binding, etc, which saves the cost, time and energy of network deployment to a great extent."





Key Feature

- 8 10/100Base-TX RJ45 ports, 2 10/100/1000Base-T RJ45 ports and 2 100/1000Base-X SFP combos
- 8 10/100Base-TX RJ45 ports support PoE power supply. The total power output is up to 123W and the maximum output of a single port is 40W.
- Powerful port management functions, including port mirroring, speed limit, trunk, etc.
- Supports IEEE 802.3Q Tag VLAN
- Supports Web, SNMP management and network diagnostics maintenance methods"

Product Features



250 Meters Transmission

With 8-pin and the professional network extension technology, the transmission distance of power and data can be up to 250 meters, which can work in place of network extender or some optical fiber to expand the network without additional cost.



Outstanding PoE Power Supply

Ports 1-8 support IEEE 802.3at and IEEE 802.3af PoE standard. It provides 40W maximum PoE output a single port and 123W the whole device, which can power the high-power device. Various interface types (1000Mbps RJ45 ports, SFP uplink ports and 10/100Mbps PoE ports) meet the 100M and Gigabit Ethernet transition seamlessly.

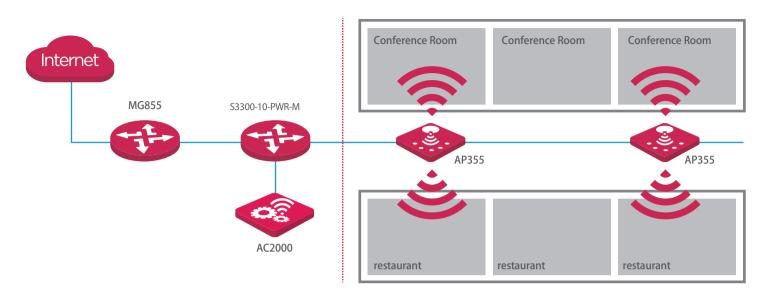


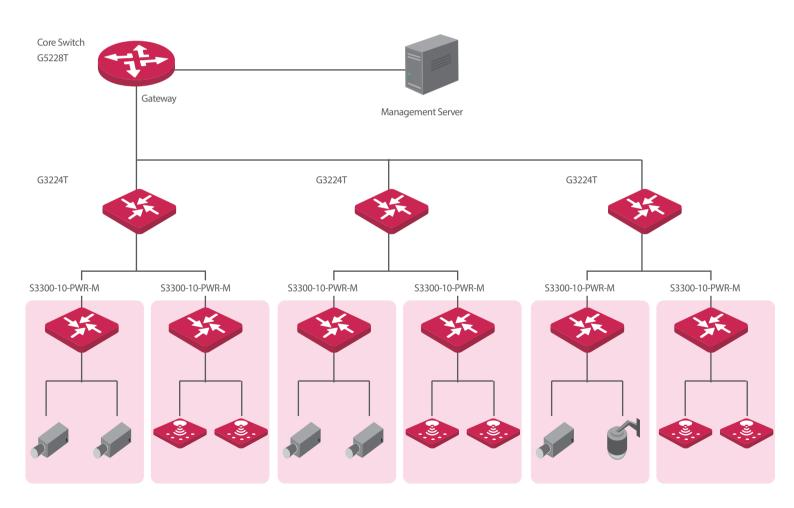
Reliability and Security

It provides PSE short-circuiting protection, PoE overloading, power over temperature, over voltage and surge current protection. And professional 6Kv lightning protection protects the device from thunder strike."



Application







Product Model		S3300-10-PWR-M
		Hardware Features
Standards&Protocols		IEEE 802.3x、IEEE 802.3u、IEEE 802.3z、IEEE 802.3ab、 IEEE 802.3x、IEEE 802.1D、IEEE 802.1W、IEEE 802.1Q、 IEEE 802.3af、IEEE 802.3at
Switching capacity		5.6 Gbps
Throughput		4.22Mpps
Dimensions (W \times D \times H)		294mm*178.8mm*44mm
MTBF		≥ 100,000 hours(about 11 years)
Interfaces		8 10/100Mbps RJ45 Ports(Data/PoE) 2 10/100/1000Mbps RJ45 Ports(Data) 2 100/1000Mbps SFP Slot(Data) (Auto Negotiation/Auto MDI/MDIX)
Port ligh	tning protection	≥6KV
Capacity	Wire-speed forwarding	Support
	Forwarding mode	Store-forward and cut-through
	Mac Address Table	4K
PoE Supply		Port 1 to Port 16 support standard IEEE802.3at/af power(maximum power for each port is 38W), PoE power type is end-span(12+, 36- and 45+, 78- line pair)
Input Voltage		AC: 100-240V~ 50/60Hz
Power consumption		in full con⊠guration: <150W Power Supply: 123W
Environment		Operating Temperature: 0° C \sim 40 $^{\circ}$ C (32° F \sim 104 $^{\circ}$ F) Storage Temperature: \sim 40 $^{\circ}$ C \sim 70 $^{\circ}$ C (\sim 40 $^{\circ}$ F \sim 158 $^{\circ}$ F) Operating Humidity: \sim 50 $^{\circ}$ N non-condensing Storage Humidity: \sim 50 $^{\circ}$ N non-condensing
		Software Features
PoE management		Support over temperature protection for PoE module Support graphical management, detection of PD equipment
VLAN		Supports up to 18 VLAN IDs Port VLAN Supports up to 31 VLAN IDs 802.1Q VLAN
Security		MAC-Port Binding
Link aggregation		Static Trunk Supports 3 groups of 4-Port trunk support
STP		STP/RSTP
IGMP Snooping		IGMP (v1/v2) Snooping
Port Mirroring		N: 1 port mirroring
QoS		802.1p and DSCP priority re-marking Flow control Flexible queue scheduling algorithm can be set based on port and queue, support SP, WRR,
Firmware upgrade		Upgrade via the Web
Management and maintenance		Support SNMP v1/v2 and WEB-based management
Certi⊠ca	ation	FCC、CE、RoHS

04

www.ip-com.com.cn





SHENZHEN IP-COM NETWORKS CO.,LTD.

ADD;Room 101, Unit A, First Floor, Tower E3, No. 1001, Zhongshanyuan Road, Nanshan District, Shenzhen, China. 518052

E-mail:info@ ip-com.com.cn Websit:www.ip-com.com.cn Tel:+86-755-2765 3089 Fax:+86-755-2765 7178 Skype:IP-COM.Support



